

Decoration Catalogue



Index

- 1. Immmes + Architecture
- 3. Why choose glass
- 7. Wallpaper
- 11. Living area
- 36. Bathroom area
- 71. Dining room and kitchens
- 88. Swimming pools and outdoor



I + A

Immmes + Architecture

Design solutions with glass and wallpaper processing

Innovation, cutting-edge solutions and low environmental impact, are the key points of Immmes that have always pushed to do research for new ideas and creations.

Our experienced team is constantly looking for new materials and graphic technologies, ensuring high quality and performance.

The know-how of Immmes and our team's creativity are available to the customer in order to meet any stylistic desire, leaving freedom of customization in order to make each environment totally unique and exclusive, for private residences and hotels.

Each realization is made to measure, with the possibility of creating continuity with the interiors and exteriors, as well as coordination with the compliments of furniture, thanks to the remarkable graphic quality.

The team will support the customer all through the project, from creation to installation, taking care of every detail.





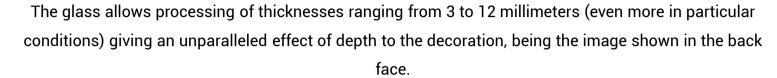


WHY CHOOSE GLASS

Let's say first of all that glass can be printed, and since printing comes from digital graphic sources, an almost infinite range of decorations is allowed in which elements of nature (marble, wood, composite elements) are shown or where creative people and designers specialized in this type of surface are engaged. The print is then welded by cooking in the glass, thus making it indissoluble and unalterable.

Glass decorations on walls and floors have multiple advantages.

First by examining the product, the glass allows a brilliant surface towards the user and, although with the anti-reflective treatment, allows the refraction of light.



Glass allows to combine surface processing (either through engraving or deriving from the structure of the glass or from decorative surface treatments), either of geometric-linear or floral-artistic type, to the underlying decoration, creating unique combinations of greater three-dimensionality and effect.

The glass, given the size of the plates available, allows you to make the most of the width of the print images (remember that they are very high definition, 1,200 dpi) that reach up to 6 x 2 meters and in any case the graphic design of the environment allows you to divide the spaces, and the slabs, with modules of regular size. On large surfaces, infinite combinations are allowed in the continuity of the image between plate and plate. We cite as an example the continuity of the "open stain" in the decorations that reproduce natural elements such as wood and marble.

The glass is chosen because, while maintaining the chosen decoration, it allows to realize the back lighting and to have a homogeneously perfect diffusion of the light behind.

Glass is a raw material that can be produced with a nuance in the basic colors, from full transparent to green, from smoked to bronze, thus multiplying the possible effects of the decorations on the setting. Without prejudice to the chosen decoration, the glass allows different characterizations: from tempra or hardening, to surface characteristics such as anti-reflective, scratch-resistant, opaque, screen-printed to reach, in floor applications, non-slip (representative is the application in the floors of bathrooms) in the various safety classes provided.





WHY CHOOSE GLASS: HOW A GLASS BECOMES DECORATED GLASS

Glass printing is a technique that we could define as "ancient". What is evolving, and makes the difference in the design of these years, is the quality of printing, both in terms of the definition of printing, and in the techniques of consolidation of color in glass.

Another rewarding and constantly evolving aspect is the availability of increasingly high resolution graphic media (files). We remind how the resolution of the source must find satisfaction in the printing performances allowed by the machine.

Large graphic media (files) can reach printing developments up to 6 meters made with a definition of 1,200 dpi.





To add value to all this we need huge three-dimensional scanners capable of scanning materials of all kinds in the world of stones, marble and onyx, in the world of woods and plants, in the world of metals and foils, including "artistic" corrosion the world of sands, lands and various compositions, and even laboratory creations with composite materials with resin and liquid inserts.

In addition to natural origin materials, artistic works made by hand by professional designers are scanned. The artists are available to create unique and exclusive designs.

All files can also be reworked post digitization to achieve color variations or simply vary the shades of individual veins or, as in normal photographic development, vary the contrasts or brightness.

The printing technique then requires software-driven machines that can support these files while maintaining the definition of the source. The color is then hardened and "baked" in the glass in order to integrate it and make it unalterable and immovable.

The realization of the rooms is usually designed in order to divide the spaces between the various slabs or to create slabs for floors in order to fill exactly the space between wall and wall.

At this stage it is possible to define an overall design for the whole environment and then the detail for each slab so that you can then recreate in the laying the unique design. All the files are defined and archived for possible successive replicas also of the single plate.



WHY GLASS SHOULD BE CHOSEN: HOW BEST TO USE IT

This technique allows you to coordinate several surfaces creating a unique and harmonized design. The same decorations (and their variants) are available for the production of tops for furniture, kitchens, wardrobe doors, shower cabins, doors, headboards, exploiting the application of the same printing source on glasses of different sizes, shapes and thicknesses.

A further area in the use is the world of wallpaper.

It's almost superfluous at this point to note that they can also be made using the same decorations, or decorations in matching shades.


More relevant to note is the artistic contribution that characterizes the collections available; important furniture brands that have tried to create environments. All transformed into large files for the customization of your spaces.

But this is exactly what you can do to see your customers' tastes or creativity fulfilled.

To complete our presentation we add a service of design environments created by real professionals in the industry, both in direct contact with the user, both for support of the same.









THE WALLPAPER

The wallpaper proposed by Immmes includes two vinyl-coated papers, a non-textile fabric paper and a fiberglass that can be used in wet areas.

Thanks to continuous research and innovation, all types of wallpaper have high technical performance, accompanied by specific certifications, from the strength of the material, to the stability of light, to the resistance to fire and water. The papers are easily washable and they are produced with ecological and odorless inks.

The textures are refined and pleasant to the touch, with an optical white base that highlights the depth and colors of any design.

Glass and wallpaper are perfectly suited for the decoration of environments of various character, thanks to the wide range of original graphics you can give space to artistic creativity to make each location customized and unique.


We leave you to the catalogue's vision of ambience proposals which are just a starting point for your creativity.






Living area

IMMES
The Spirit of Innovation






Effetti SHP31795A
















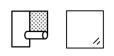


Effetti FP31728 - Flora









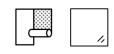
















Decori

FP33853









Effetti FP34149









Effetti SHP31677






Effetti FP31311E











Effetti FP31315



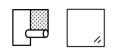






Bathroom




Gem Glass FP31421











Effetti SHP30439A












Effetti FP29270












Marmi ed Onici FP31275












Marmi ed Onici SHP31063A

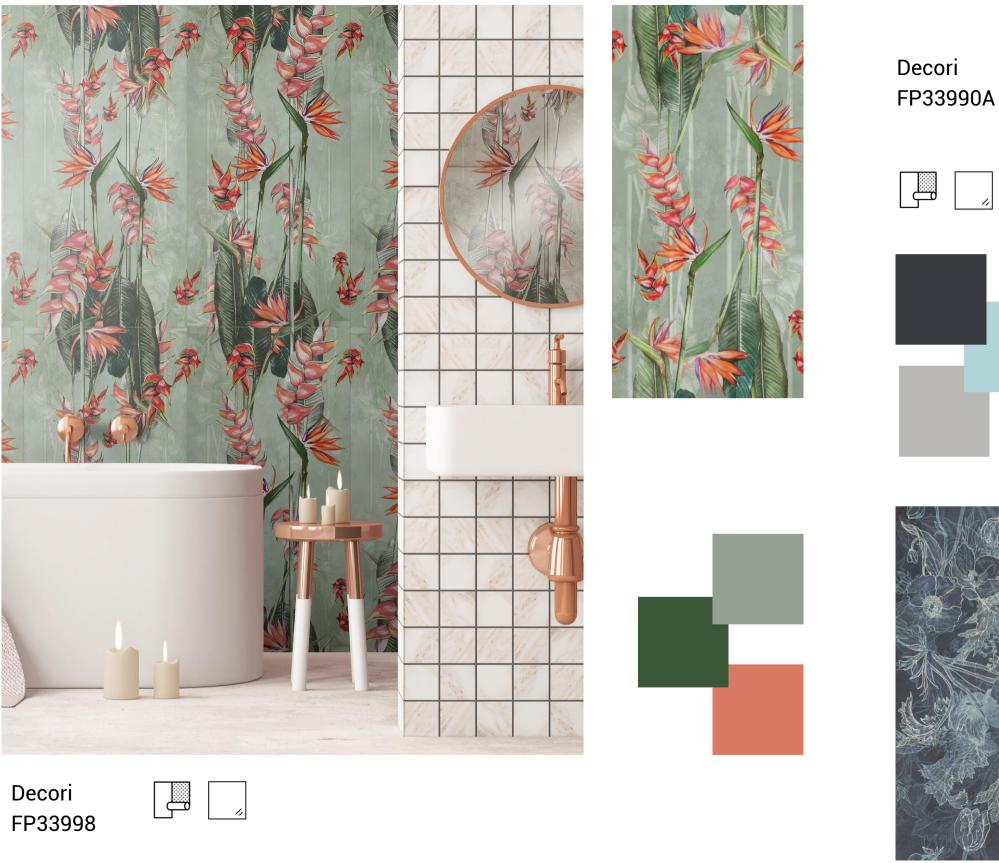


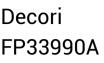





















Decori FP33665D

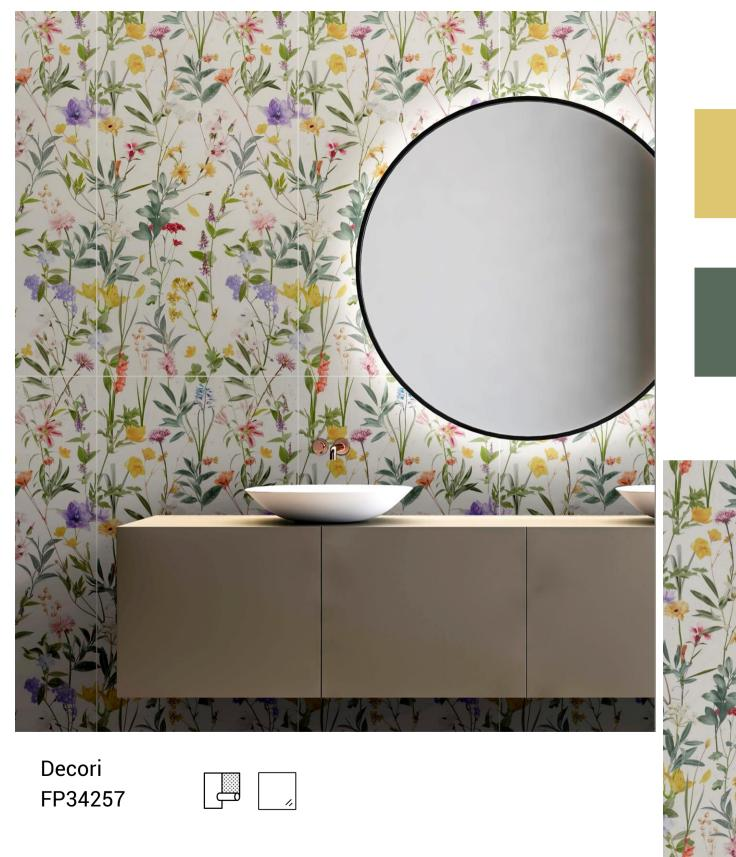















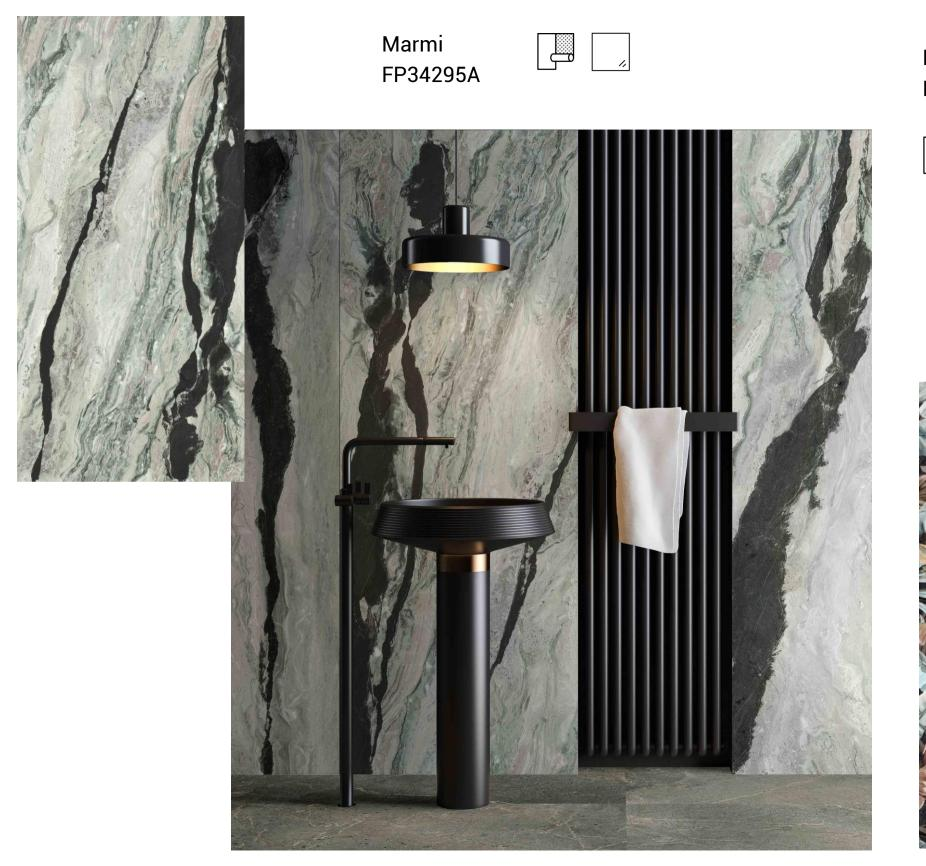


Decori FP34006











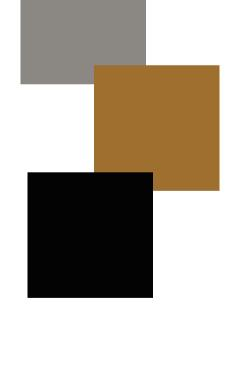






Electric Marble FP32318



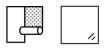








Preziosi FP34202


















Effetti FP31363











Marmi FP34300







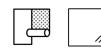






Dining rooms and kitchens

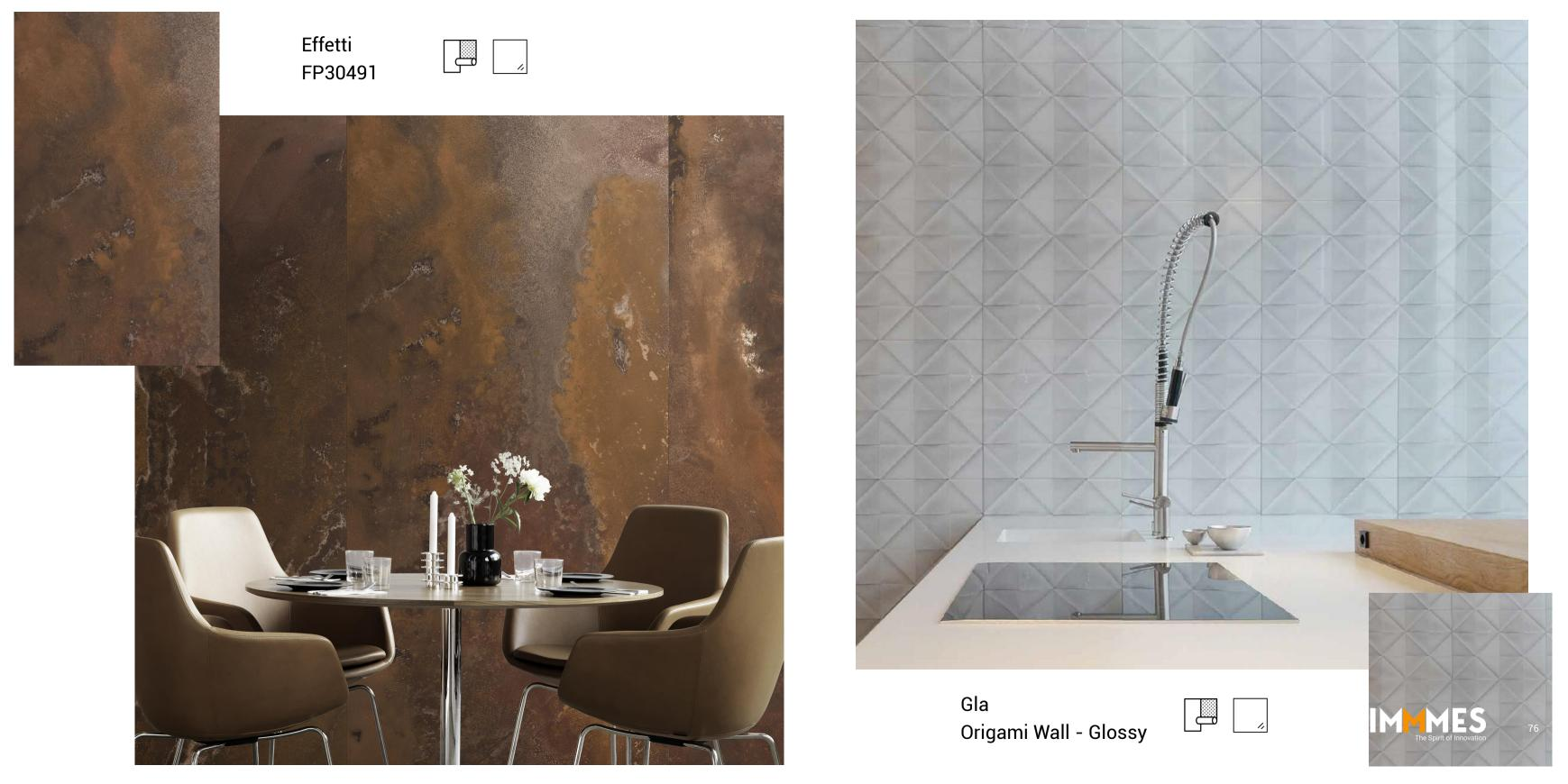


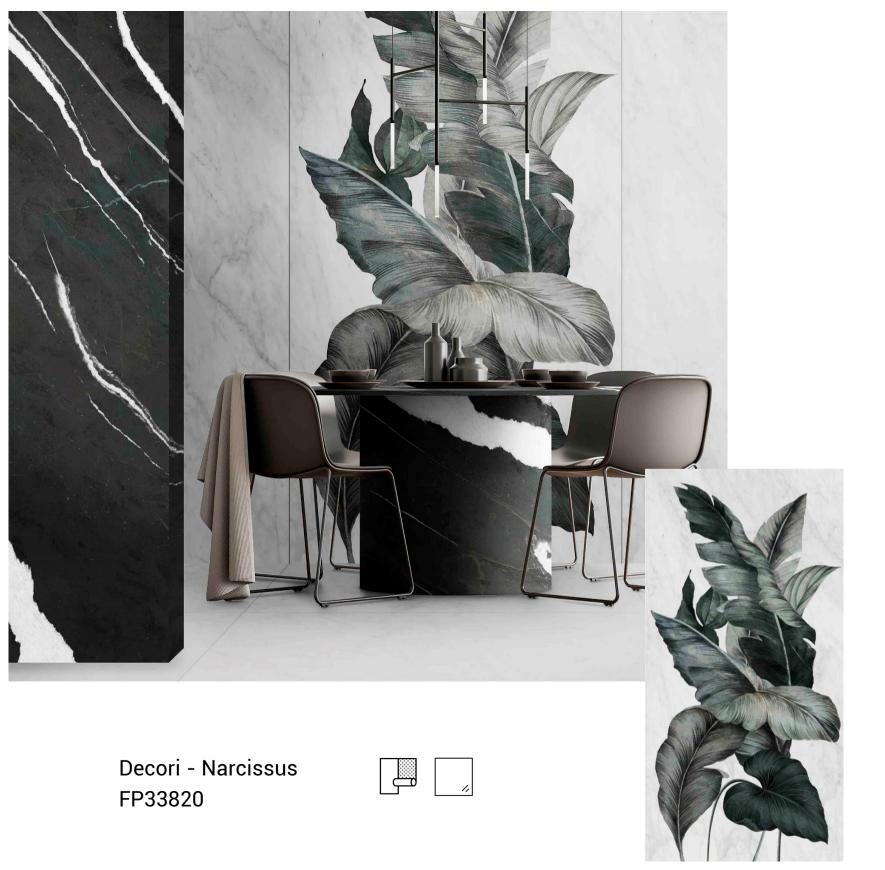
Gla Take Off Wall - Glossy







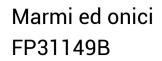


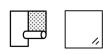
















Marmi FP34283A







Effetti SHP33657





Effetti SHP33657A







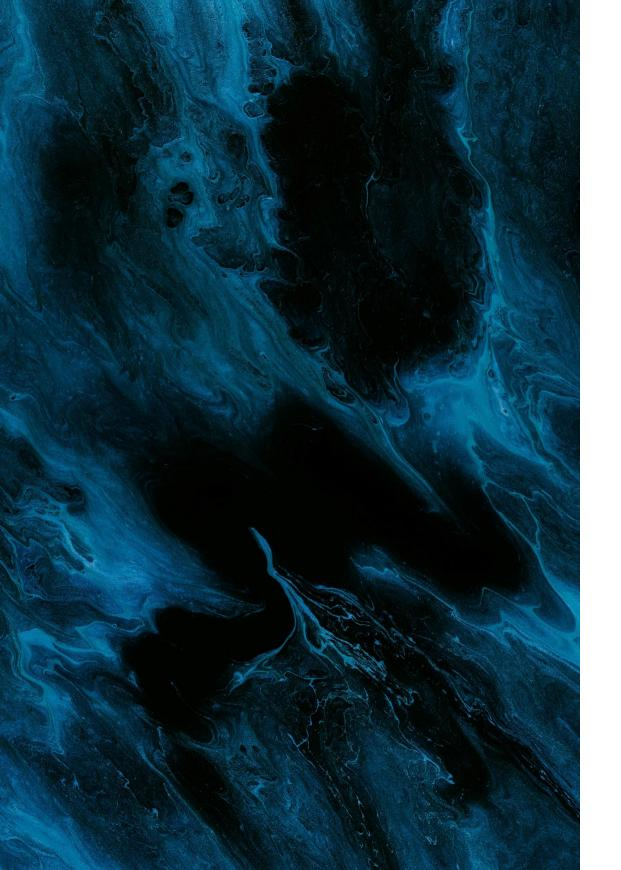


Preziosi SHP33419B









Swimming pools and externarls



Gla The Collector's House IMMES
The Spirit of Innovation

IMMES
The Spirit of Innovation


Gla The Collector's House

IMMES
The Spirit of Innovation

Gla The Collector's House



Gla The Collector's House



memories collection_ Templum



Stone collection_ Travertine white



memories collection_





IMMMES S.r.l.
Via dell'Industria, 5
30010 Campagna Lupia (Venice) Italy
Phone +39 041 5140453

info@immmes.com|www.immmes.com